# **KOHLER**. Power Systems

190-600 V

Gas

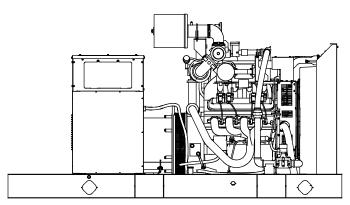


# **Ratings Range**

 60 Hz
 50 Hz

 Standby:
 kW
 91-128
 84-88

 kVA
 91-160
 84-110



# **Generator Set Ratings**

				Natural Gas 130°C Rise Standby Rating		LP 0 130°C Standby	Rise
Alternator	Voltage	Ph	Hz	kW/kVA	Amps	kW/kVA	Amps
	120/208	3	60	124/155	430	105/131	364
	127/220	3	60	125/156	410	105/131	344
	120/240	3	60	124/155	373	105/131	316
	120/240	1	60	91/91	379	91/91	379
	139/240	3	60	125/156	376	105/131	316
	220/380	3	60	112/140	213	105/131	199
	277/480	3	60	125/156	188	105/131	158
4R12X	347/600	3	60	125/156	150	105/131	126
411127	110/190	3	50	102/127	386	87/109	332
	115/200	3	50	102/127	367	87/109	316
	120/208	3	50	102/127	353	87/109	303
	110/220	3	50	102/127	333	87/109	287
	110/220	1	50	84/84	382	84/84	382
	220/380	3	50	102/127	193	87/109	166
	230/400	3	50	102/127	183	87/109	158
	240/416	3	50	102/127	176	87/109	152
	120/208	3	60	128/160	444	106/133	368
	127/220	3	60	128/160	420	106/133	348
	120/240	3	60	128/160	385	106/133	319
	120/240	1	60	107/107	446	100/100	417
	139/240	3	60	128/160	385	106/133	319
	220/380	3	60	124/155	235	106/133	201
	277/480	3	60	128/160	192	106/133	159
4R13X	347/600	3	60	127/159	153	106/133	128
4111070	110/190	3	50	103/128	390	88/110	334
	115/200	3	50	103/128	371	88/110	317
	120/208	3	50	103/128	357	88/110	305
	110/220	3	50	103/128	337	88/110	288
	110/220	1	50	98/98	445	88//88	400
	220/380	3	50	103/128	195	88/110	167
	230/400	3	50	103/128	185	88/110	159
	240/416	3	50	103/128	178	88/110	153
4T13X	120/240	1	60	125/125	521	105/105	438
7110/	110/220	1	50	91/91	414	88/88	400

## **Standard Features**

- Kohler Co. provides one-source responsibility for the generating system and accessories.
- The generator set and its components are prototype-tested, factory-built, and production-tested.
- The generator set accepts rated load in one step.
- The 60 Hz generator set meets NFPA 110, Level 1, when equipped with the necessary accessories and installed per NFPA standards.
- A one-year limited warranty covers all systems and components. Two- and five-year extended warranties are also available.
- Alternator features:
  - The unique Fast-Response<sup>™</sup> X excitation system delivers excellent voltage response and short-circuit capability using a rare-earth, permanent magnet (PM)-excited alternator.
  - The brushless, rotating-field alternator has broadrange reconnectability.
- Other features:
  - Kohler designed controllers for guaranteed system integration and remote communication. See Controllers on page 3.
  - The electronic, isochronous governor incorporates an integrated drive-by-wire throttle body actuator delivering precise frequency regulation.

RATINGS: All three-phase units are rated at 0.8 power factor. All single-phase units are rated at 1.0 power factor. Standby Ratings: The standby rating is applicable to varying loads for the duration of a power outage. There is no overload capability for this rating. Prime Power Ratings: At varying load, the number of generator set operating hours is unlimited. A 10% overload capacity is available for one hour in twelve. Ratings are in accordance with ISO-8528-1 and ISO-3046-1. For limited running time and continuous ratings, consult the factory. Obtain technical information bulletin (TIB-101) for ratings guidelines, complete ratings definitions, and site condition derates. The generator set manufacturer reserves the right to change the design or specifications without notice and without any obligation or liability whatsoever. For dual fuel engines, use the LP gas ratings for both the primary and secondary fuels.

# **Alternator Specifications**

Specifications	Alternator
Manufacturer	Kohler
Type	4-Pole, Rotating-Field
Exciter type	Brushless, Rare-Earth
	Permanent Magnet
Leads: quantity, type	
4RX	12, Reconnectable
4TX	4, 110-120/220-240
Voltage regulator	Solid State, Volts/Hz
Insulation:	NEMA MG1
Material	Class H
Temperature rise	130°C, Standby
Bearing: quantity, type	1, Sealed
Coupling	Flexible Disc
Amortisseur windings	Full
Voltage regulation, no-load to full-load	Controller Dependent
One-step load acceptance	100% of Rating
Unbalanced load capability	100% of Rated Standby
	Current
Peak motor starting kVA:	(35% dip for voltages below)
480 V, 380 V 4R12X (12 lead)	448 (60 Hz), 355 (50 Hz)
480 V, 380 V 4R13X (12 lead)	540 (60 Hz), 425 (50 Hz)
240 V, 220 V 4T13X (4 lead)	440 (60 Hz), 396 (50 Hz)
, ,	

- NEMA MG1, IEEE, and ANSI standards compliance for temperature rise and motor starting.
- Sustained short-circuit current of up to 300% of the rated current for up to 10 seconds.
- Sustained short-circuit current enabling downstream circuit breakers to trip without collapsing the alternator field.
- Self-ventilated and dripproof construction.
- Vacuum-impregnated windings with fungus-resistant epoxy varnish for dependability and long life.
- Superior voltage waveform from a two-thirds pitch stator and skewed rotor.

# **Application Data**

# **Engine**

Engine Specifications	60 Hz	50 Hz
Manufacturer	P	SI
Engine: model, type		8 L, 4-Cycle, charged
Cylinder arrangement	V-8	
Displacement, L (cu. in.)	8.8	(537)
Bore and stroke, mm (in.)	110 x 114	(4.35 x 4.5)
Compression ratio	10	.1:1
Piston speed, m/min. (ft./min.)	411 (1350)	343 (1125)
Main bearings: quantity, type	5, Bi-Metal Steel and Aluminum	
Rated rpm	1800	1500
Max. power at rated rpm (NG), kW (HP)	142 (190)	118 (158)
Max. power at rated rpm, (LPG) kW (HP)	121 (162)	102 (137)
Cylinder head material	ad material Cast I	
Piston type and material	Flat Top, Hypereutectic Cast Alum.	
Crankshaft material	Forged Steel, Induction Hardened, Tangential Fille	
Valve (exhaust) material	IntA193 E	xh. Inconel
Governor type	Electronic	
Frequency regulation, no-load to full-load	tion, no-load to full-load Isochrono	
Frequency regulation, steady state	±0.5%	
Frequency	Fixed	
Air cleaner type, all models	D	ry

# **Exhaust**

Exhaust System	60 Hz	50 Hz
Exhaust manifold type	Dry	
Exhaust flow at rated kW, m <sup>3</sup> /min. (cfm)	21.1 (745)	17.6 (621)
Exhaust temperature at rated kW, dry		
exhaust, °C (°F)	649 (1200)	
Maximum allowable back pressure,		
kPa (in. Hg)	10.2	(3.0)
Exhaust outlet size at engine hookup, mm (in.)	Flanged Outlet, see ADV drawing	

## **Engine Electrical**

Engine Electrical System	60 Hz	50 Hz	
Ignition system	Individual Coil		
	Near Plug	g Ignition	
Battery charging alternator:			
Ground (negative/positive)	Nega	ative	
Volts (DC)	1:	2	
Ampere rating	7	0	
Starter motor rated voltage (DC)	1:	2	
Battery, recommended cold cranking amps (CCA):			
Qty., rating for -18°C (0°F)	1, 6	30	
Battery voltage (DC)	1:	2	

#### **Fuel**

. 40.			
Fuel System	60 Hz	50 Hz	
Fuel type	Natural Gas, LP Gas, or Dual Fuel		
Fuel supply line inlet	1.5 N	1.5 NPTF	
Natural gas fuel supply pressure, kPa (in. H <sub>2</sub> O) LPG vapor withdrawal fuel supply	1.74-2.74 (7-11)		
pressure, kPa (in. H <sub>2</sub> O)	1.24-2.74 (5-11)		
Dual fuel engine, LPG vapor withdrawal fuel supply pressure, kPa (in. H <sub>2</sub> O)	val 1.24 (5)		
Fuel Composition Limits *	Nat. Gas	LP Gas	
Methane, % by volume	90 min.	1.2 max.	
Ethane, % by volume	4.0 max.	10 max.	
Propage % by volume	1.0 may 06 may		

ruei Composition Linnis	ival. Gas	LF Gas	
Methane, % by volume	90 min.	1.2 max.	
Ethane, % by volume	4.0 max.	10 max.	
Propane, % by volume	1.0 max.	96 max.	
Propene, % by volume	0.1 max.	3 max.	
C <sub>4</sub> and higher, % by volume	0.3 max.	3 max.	
Sulfur, ppm mass	25 r	nax.	
Lower heating value,			
MJ/m <sup>3</sup> (Btu/ft <sup>3</sup> ), min.	33.2 (890)	78.8 (2116)	

<sup>\*</sup> Fuels with other compositions may be acceptable. If your fuel is outside the listed specifications, contact your local distributor for further analysis and advice.

# **Application Data**

#### Lubrication

Lubricating System	60 Hz	50 Hz
Type	Full Pressure	
Oil pan capacity, L (qt.)	8.0 (8.5)	
Oil pan capacity with filter, L (qt.)	8.5 (9.0)	
Oil filter: quantity, type		

## Cooling

Radiator System	60 Hz	50 Hz	
Ambient temperature, °C (°F) *	50 (	(122)	
Engine jacket water capacity, L (gal.)	13.4	13.4 (3.54)	
Radiator system capacity, including			
engine, L (gal.)	27.6	(7.3)	
Engine jacket water flow, Lpm (gpm)	125 (33)	102 (27)	
Heat rejected to cooling water at rated			
kW, dry exhaust, kW (Btu/min.)	73.5 (4184)	52.1 (2466)	
Heat rejected to engine oil at rated kW,			
kW (Btu/min.)	1.2 (67.5)	1.1 (60.8)	
Water pump type	Cent	rifugal	
Fan diameter, including blades, mm (in.)	660	(26.0)	
Fan, kWm (HP)	8.9 (12.0)	5.2 (7.0)	
Max. restriction of cooling air, intake and			
discharge side of radiator, kPa (in. H <sub>2</sub> O)	0.125	5 (0.5)	

 Enclosure with enclosed silencer reduces ambient temperature capability by 5°C (9°F).

## **Operation Requirements**

Air Requirements	60 Hz	50 Hz
Radiator-cooled cooling air,		
m <sup>3</sup> /min. (scfm) †	306 (10800)	232 (8200)
Combustion air, m <sup>3</sup> /min. (cfm)	6.9 (244)	5.76 (203)
Heat rejected to ambient air:		
Engine, kW (Btu/min.)	21.6 (1230)	15.6 (885)
Alternator, kW (Btu/min.)	15.7 (893)	13.4 (763)
† Air density = 1.20 kg/m <sup>3</sup> (0.075 lbm/ft <sup>3</sup> )		

Fuel Consumption ‡	60 Hz	50 Hz
Natural Gas, m <sup>3</sup> /hr. (cfh) at % load	Standby	Ratings
100%	42.8(1511)	35.6(1257)
75%	34.1(1204)	28.4(1003)
50%	25.2 (890)	21.0 (742)
25%	16.5 (583)	13.7 (484)
0%	6.8 (240)	5.6 (198)

LP Gas, m <sup>3</sup> /hr. (cfh) at % load	Standby Ratings		
100%	17.7 (626)	15.8 (558)	
75%	13.4 (473)	11.9 (420)	
50%	9.5 (334)	8.2 (290)	
25%	5.9 (209)	5.3 (187)	
0%	2.7 (95)	2.2 (78)	

\* Nominal fuel rating: Natural gas, 37 MJ/m³ (1000 Btu/ft.³) LP vapor, 93 MJ/m³ (2500 Btu/ft.³)

LP vapor conversion factors:

8.58 ft.<sup>3</sup> = 1 lb. 0.535 m<sup>3</sup> = 1 kg. 36.39 ft.<sup>3</sup> = 1 gal.

#### **Controllers**

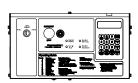


#### Decision-Maker® 3000 Controller

Provides advanced control, system monitoring, and system diagnostics for optimum performance and compatibility.

- Digital display and menu control provide easy local data access
- Measurements are selectable in metric or English units
- Remote communication thru a PC via network or serial configuration
- Controller supports Modbus® protocol
- Integrated hybrid voltage regulator with ±0.5% regulation
- Built-in alternator thermal overload protection
- NFPA 110 Level 1 capability

Refer to G6-100 for additional controller features and accessories.



#### Decision-Maker® 550 Controller

Provides advanced control, system monitoring, and system diagnostics with remote monitoring capabilities.

- Digital display and keypad provide easy local data access
- Measurements are selectable in metric or English units
- Remote communication thru a PC via network or modem configuration
- Controller supports Modbus® protocol
- Integrated voltage regulator with ±0.25% regulation
- Built-in alternator thermal overload protection
- NFPA 110 Level 1 capability

Refer to G6-46 for additional controller features and accessories.



#### Decision-Maker® 6000 Paralleling Controller

Provides advanced control, system monitoring, and system diagnostics with remote monitoring capabilities for paralleling multiple generator sets.

- Paralleling capability with first-on logic, synchronizer, kW and kVAR load sharing, and protective relays
- Digital display and keypad provide easy local data access
- Measurements are selectable in metric or English units
- Remote communication thru a PC via network or modem configuration
- Controller supports Modbus® protocol
- Integrated voltage regulator with ±0.25% regulation
- Built-in alternator thermal overload protection
- NFPA 110 Level 1 capability

Refer to G6-107 for additional controller features and accessories.

KOHLER CO., Kohler, Wisconsin 53044 USA Phone 920-457-4441, Fax 920-459-1646 For the nearest sales and service outlet in the US and Canada, phone 1-800-544-2444 KOHLERPower.com

Kohler Power Systems Asia Pacific Headquarters 7 Jurong Pier Road Singapore 619159 Phone (65) 6264-6422, Fax (65) 6264-6455

#### Standard Features

- Alternator Protection
- Battery Rack and Cables
- **Customer Connection** (Standard with Decision-Maker® 6000 controller only)
- Electronic, Isochronous Governor
- Gas Fuel System (includes fuel mixer, electronic secondary gas regulator, gas solenoid valve, and flexible fuel line between the engine and the skid-mounted fuel system components)
- Integral Vibration Isolation
- Local Emergency Stop Switch
- Oil Drain Extension
- Operation and Installation Literature

# **Available Options**

	Sound Enclosure (with enclosed critical silencer) Weather Enclosure (with enclosed critical silencer)
	Open Unit Exhaust Silencer, Critical (kit: PA-324470) Flexible Exhaust Connector, Stainless Steel
ă	Fuel System Dual Fuel NG/LPG (automatic changeover) Flexible Fuel Line (required when the generator set skid is spring mounted) Gas Filter LP Liquid Withdrawal (vaporizer) Secondary Gas Solenoid Valve
	Controller Common Fault Relay Communication Products and PC Software Customer Connection (Decision-Maker® 550 and 6000 controllers only)
0 000 00	Dry Contact (isolated alarm) (Decision-Maker® 550 and 6000 controllers only) Input/Output Module (Decision-Maker® 3000 controller only) Remote Annunciator Panel Remote Audiovisual Alarm Panel (Decision-Maker® 550 and 6000 controllers only) Remote Emergency Stop Run Relay
_ _ _	Cooling System  Block Heater, 1800 W, 110–120 V  Block Heater, 2000 W, 190–240 V  Recommended for ambient temperatures below 10°C (50°F)  Radiator Duct Flange
	Electrical System Alternator Strip Heater Battery Battery Charger, Equalize/Float Type Battery Heater Line Circuit Breaker (NEMA1 enclosure)

Line Circuit Breaker with Shunt Trip (NEMA1 enclosure)

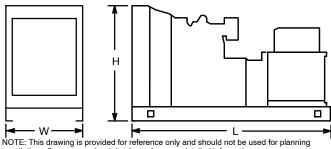
	Air Cleaner Restrictor Indicator Certified Test Report Crankcase Ventilation (CCV) Heater Recommended for ambient temperatures below 0°C (32°F) Engine Fluids Added Rated Power Factor Testing Rodent Guards
$\overline{\Box}$	Literature General Maintenance NFPA 110 Overhaul Production
ŭ	Warranty 2-Year Basic 5-Year Basic 5-Year Comprehensive
	Other Options

#### **Dimensions and Weights**

Miscellaneous

Overall Size, L x W x H, mm (in.):

Wide Skid 2800 x 1120 x 1538 (110.2 x 44.1 x 60.6) 2400 x 864 x 1538 (94.5 x 34.0 x 60.6) Narrow Skid Weight (radiator model), wet, kg (lb.): 1365 (3009)



installation. Contact your local distributor for more detailed information

DISTRIBUTED BY: